

F-2541\* (Aluminum finish) F-2542 (Bronze finish)

### **Pull and Latch**

Contents: 1 pull with spring.

**Description: Extruded aluminum latch** and **pull** with wood grain feature strip; **self-latching spring-loaded** action; fits on *Keller Industries.* 

\* Call for availability on this item.

You may also wish to stock these related parts: G-3060.

F-2521 (Aluminum finish) F-2522 (Black finish)

#### **Pull and Latch**

Contents: 1 extruded aluminum pull with spring.

**Description: Adjustable, self-latching handle**; position can be raised or lowered for convenience; fits on *International* on *"Roller King-Queen"* windows.

You may also wish to stock these related parts: G-3000, G-3077.

**F-2647** (Black finish)

#### **Pull and Latch**

Contents: 1 extruded aluminum pull with spring.

**Description: Adjustable, self-latching handle**; position can be raised or lowered for convenience; fits on *Guaranteed Products*.

You may also wish to stock these related parts: G-3083, G-3138, G-3142, G-3144, G-3145.

### F-2525 (Black)

### **Pull and Latch**

Contents: 1 plastic extruded pull with spring.

**Description: Adjustable, self-latching handle**; position can be raised or lowered for convenience; fits on *Rusco-HiLite*.

You may also wish to stock these related parts: F-2502, G-3003, G-3076.

### F-2502 (Black)

#### **Pull and Latch**

Contents: 1 plastic extruded pull with spring.

**Description: Adjustable, self-latching handle**; position can be raised or lowered for convenience; fits on *Rusco-HiLite*.

You may also wish to stock these related parts: F-2525, G-3003, G-3076.

F-2519 (Aluminum finish)

### **Pull and Latch**

Contents: 1 extruded aluminum pull with spring.

**Description:** Adjustable, self-latching handle with wood grain feature strip; position can be raised or lowered for convenience; fits on *Lupton*.

You may also wish to stock these related parts: G-3060.

Ph: (800) 852-5949

FAX: (256) 851-9658

E-Mail Address: Archway@Hiwaay.Com

F-2548 (Black)

#### Pull and Latch

Contents: 1 latch with spring.

Description: Plastic handle; spring-loaded automatic latching feature; fits on Bee Cee.

You may also wish to stock these related parts: G-3047, G-3056, G-3072.

F-2649 (Black finish) F-2650 (White finish)

### **Pull and Lock**

Contents: 1 pull; 1 lock assembly with spring.

Description: Adjustable; self latching handle; diecast assembly utilizing a secondary night lock for additional security; fits on Superior.

You may also wish to stock these related parts: G-3077, G-3156.

F-2500 (Aluminum finish) F-2643 (Black finish)

### Pull and Latch

Contents: 1 extruded aluminum pull with spring latch assembly.

Description: Adjustable, self-latching handle; position can be raised or lowered for convenience; fits on *Hi-Lite* convertible windows.

Note: Repair part for this item is: F-2501.

You may wish to stock these related parts: G-3002, G-3075, G-3076.

F-2543 (Aluminum finish) F-2544 (Bronze finish)

### Pull and Latch

**Contents:** 1 latch assembly; 1 set of installation screws.

Description: Aluminum extruded handle; wood grain feature strip; black plastic mounting bracket; fits on Tomrays Tyco 66 single glazed windows.

You may wish to stock these related parts: G-3038.

F-2545 (Aluminum finish)

### Pull and Latch

Contents: 1 latch assembly; 1 set of installation screws.

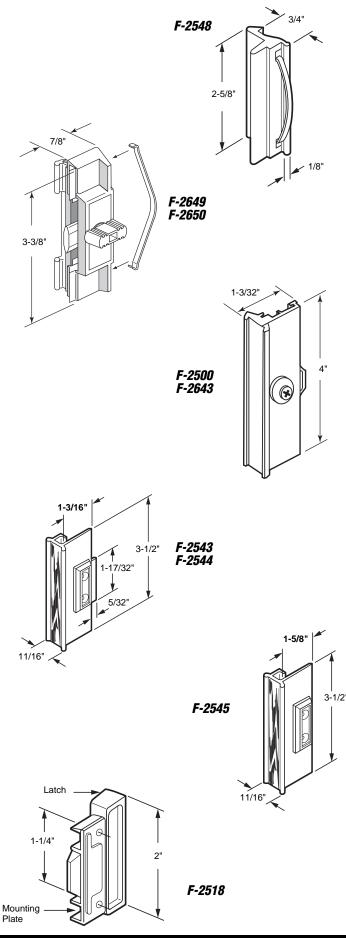
Description: Aluminum extruded handle; wood grain feature strip; black plastic mounting bracket; fits on Tomrays Tyco 77 dual-glazed windows.

### F-2518 (Black)

### Pull and Latch

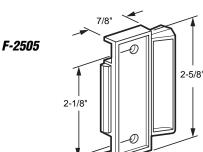
Contents: 1 plastic pull assembly with spring; 1 set of installation screws.

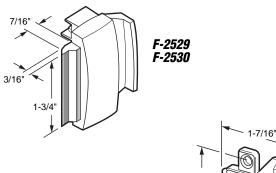
Description: Automatic latching feature; surface mount; used by several window manufacturers.



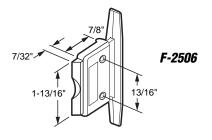
Archway Enterprises

Plate

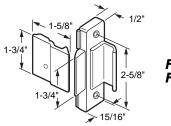





F-2507



F-2553





F-2505 (White)

### **Pull and Latch**

**Contents:** 1 **plastic pull** with 2 springs, 1 set of installation screws.

**Description: Automatic latching feature;** surface mount; used by several window manufacturers.

#### **F-2529** (Gray finish) **F-2530** (Bronze finish)

### **Pull and Latch**

Contents: 1 latch assembly.

Description: Diecast, spring-loaded latch designed for Crossly windows.

You may wish to stock these related parts: G-3049.

### F-2507 (Brite zinc)

### **Pull and Latch**

**Contents:** 1 diecast latch assembly with spring; 1 set of installation screws.

**Description:** Automatic latching feature; surface mount; for left or right hand windows; used by several window manufacturers.

### F-2506 (Black) Pull and Latch



Contents: 1 latch assembly; 1 set of installation screws.

**Description: Plastic spring-loaded latch**; fits on *Rolleze* windows.

Note: Part no. F-2553 replaces this part.

You may wish to stock these related parts: G-3065.

### F-2553 (Black)

### **Pull and Latch**

Contents: 1 pull assembly; 1 set of installation screws.

**Description: Plastic** construction; **spring-loaded latch**; fits on *Rolleze* windows.

Note: This latch replaces F-2506.

You may wish to stock these related parts: G-3065, G-3105.

F-2517 (Aluminum finish) F-2661 (Bronze finish)

### **Pull and Latch**

**Contents:** 1 latch assembly; 1 strike; 1 set of installation screws.

**Description:** Combination of **diecast and extruded aluminum** parts to form **self-latching**, **spring-loaded latch** for *International* windows.

You may wish to stock these related parts: G-3077, G-3102, G-3154, G-3156.

Ph: (800) 852-5949

FAX: (256) 851-9658

### E-Mail Address: Archway@Hiwaay.Com

F-2607 (Black finish)

### **Pull and Latch**

**Contents:** 1 latch assembly; 1 set of installation screws.

**Description:** Heavy-duty **diecast** construction; **spring-loaded latch** for smooth non-binding operation. This handle will fit a variety of retro-fit window applications.

### F-2580 (Black)

### **Pull and Latch**

**Contents:** 1 pull assembly; 1 set of installation screws.

Description: Plastic pull and latch; spring loaded; self latching; fits on *Premiere Series 510 Imperial* windows.

You may wish to stock these related parts: G-3112.

### F-2575 (Black) Pull and Latch

Call for Availability 2

**Contents:** 1 latch assembly; 1 set of installation screws.

Description: Vinyl construction; spring activated latch handle; fits on *Marshall Windows*.

#### **F-2577** (Aluminum finish)

Pull and Latch



Contents: 1 latch with spring.

**Description: Extruded aluminum** pull; self latching; **spring loaded**; fits on *Premiere integral muntin* windows.

You may wish to stock these related parts: G-3015, G-3060, G-3088.

#### **F-2578** (Aluminum finish)



Call for Availability

Contents: 1 latch with spring.

**Description: Extruded aluminum** pull; self latching; **spring loaded**; fits on *Premiere dual glazed* windows.

You may wish to stock these related parts: G-3098.

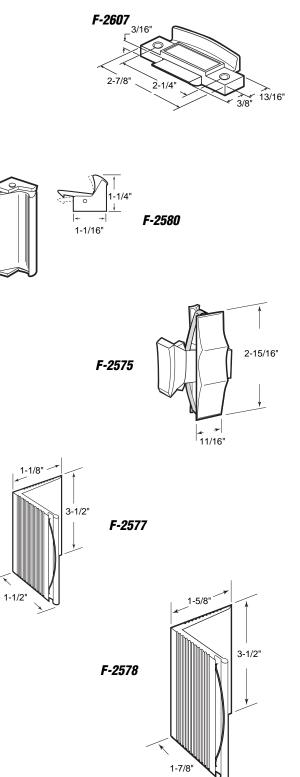
F-2503 (Aluminum finish)

### **Pull and Latch**

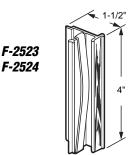
**Contents:** 1 latch with spring.

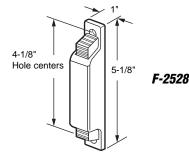
**Description: Extruded aluminum** pull with wood grain feature strip; self-latching; adjustable; fits on *Daryl Industries*.

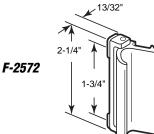
You may wish to stock these related parts: G-3012.

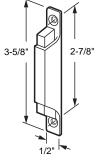


2-9/16" F-2503

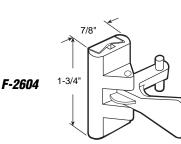




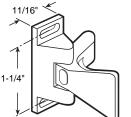


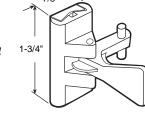


F-2504



F-2603







F-2523 (Aluminum finish) **F-2524** (Bronze finish)

### **Pull and Latch**

Contents: 1 pull and spring.

Description: Extruded aluminum pull; self latching; adjustable; fits on International "Imperial" windows.

You may wish to stock these related parts: G-3001, G-3138.

### F-2528 (Gray)

### **Pull and Latch**

Contents: 1 pull assembly; 1 set of installation screws.

Description: Plastic construction; spring loaded latch; fits on Cupples windows.

You may wish to stock these related parts: G-3034.

#### F-2572 (Aluminum finish)

**Pull and Latch** 

Contents: 1 latch assembly.

**Description: Diecast housing** with **spring-loaded**, **extruded aluminum** latch; fits on *Keller Industries*.

### F-2504 (White)

**Pull and Latch** 

Contents: 1 plastic pull with steel latch assembly; 1 set of installation screws.

Description: Automatic latching feature; surface mount; fits on Air Control (Keller).

You may wish to stock these related parts: G-3018.

### F-2604 (Beige)

#### Latch

Contents: 1 latch and keeper; 2 installation screws.

Description: Plastic latch assembly for aluminum framed windows.

F-2603 (Beige)

#### Latch

Contents: 1 latch; 2 installation screws.

Description: Plastic latch assembly for aluminum framed windows.

Ph: (800) 852-5949

FAX: (256) 851-9658

E-Mail Address: Archway@Hiwaay.Com



F-2602 (White)

#### Latch

Contents: 1 latch; 2 installation screws.

**Description: Plastic latch assembly; spring-loaded**; for horizontal sliding windows.



### Latch

Contents: 1 latch; 2 installation screws.

**Description: Plastic latch assembly; spring loaded**; for sliding windows.



#### Latch (Black finish)

**Contents:** 1 window latch; 1 lock guide;  $1 - #10 \times 5/8$ " Phillips pan head sheet metal screw.

Description: Stamped steel latch with plastic guide bracket; for sliding windows manufactured by *Likit*.

You may wish to stock these related parts: G-3099, G-3113.

### F-2547 (Black)

### Pull

Contents: 1 pull; 1 set of installation screws.

**Description: Plastic** construction; universal application; can be used as a secondary pull or a child's pull.

You may wish to stock these related parts: S-4036, S-4076.

F-2510 (Left) F-2511 (Right) F-2613 (Left & Right)

Latch (Bright Zinc)

Contents: 2 latches; 2 keepers with installation screws.

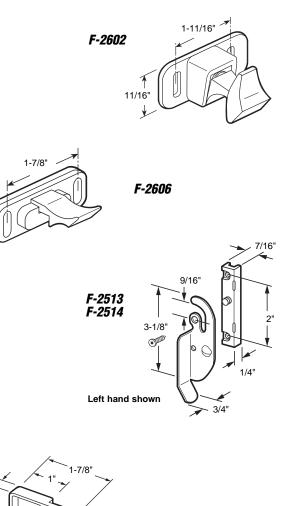
**Description: Diecast latch** and **keeper** used on both residential and RV sliding windows.

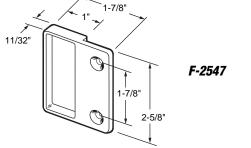
F-2611 (Black finish)

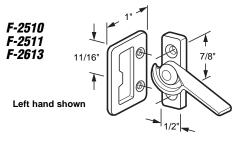
### **Pull and Latch**

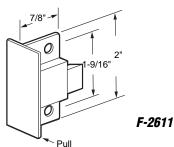
Contents: 1 latch assembly; 1 set of installation screws.

**Description: Diecast spring loaded** latch; fits on *Window Master Series 216* windows.

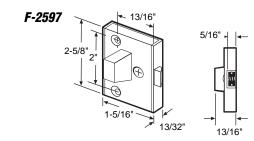


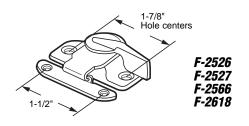


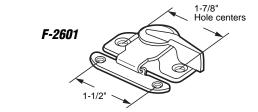


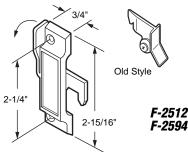


F-6













Left hand shown

F-2597 (Black oxide finish)

#### Lock

Contents: 1 lock; 1 set of installation screws.

**Description:** Heavy-duty **steel** design. Originally fits on *Guaranteed Products.* Spring-loaded latch projects 1/4" from edge of housing.

#### F-2526 (Chrome finish) F-2527 (Brass finish)

- F-2566 (Antique brass finish)
- F-2618 (White finish)

#### Sash Lock

Contents: 1 sash lock; 1 keeper; 1 set of installation screws.

Description: Cam-action sash lock; universal design; stamped steel construction.

You may wish to stock these related parts: F-2537, F-2617

#### F-2601 (Polished brass)

#### Sash Lock

**Contents:** 1 sash lock; 1 keeper; 1 set of installation screws.

Description: Heavy duty brass construction; cam-style latch action; used on single or double hung windows.

You may wish to stock these related parts: F-2537, F-2617.

F-2512 (Black finish) F-2594 (White finish)

#### Sash Lock

Contents: 1 lock; 2 installation screws.

Description: Diecast construction. This lock does not use a keeper, the latch engages the fixed rail to lock window; fits on Guaranteed Products and others.

You may wish to stock these related parts: F-2532, G-3004.

- F-2570 (Left hand diecast chrome finish)
- F-2571 (Right hand diecast chrome finish)
- F-2612 (1 right, 1 left diecast chrome finish)
- F-2585 (Left hand black plastic)
- F-2586 (Right hand black plastic)

#### Sash Lock

Contents: 2 locks; 2 bushings; 2 installation screws.

**Description:** Sash lock for both horizontal and vertical sliding windows; for camper shell and RV type windows.

NOTE: Diecast black available as R-7150 & R-7151 in RV hardware section.

Ph: (800) 852-5949

FAX: (256) 851-9658

### E-Mail Address: Archway@Hiwaay.Com

### F-2501

### Spring Latch Assembly

**Contents:** 2 nylon latch release buttons; 2 wire springs;  $2 - #6-32 \times 1/2^{\circ}$  Phillips pan head machine screws with nuts.

Description: Repair part for F-2500.

You may wish to stock these related parts: G-3002.

F-2515 (Bronze finish)

### Lock

Contents: 1 lock; 1 keeper; 1 set of installation screws.

**Description: Steel housing** and **strike**; **bronze powder coat paint**; **spring-loaded** retraction during latching for snug fit; fits on *Hehr* and others.

### F-2598 (White)

### **Tilt Latch**

**Contents:** 1 left hand latch; 1 right hand latch; 1 set of installation screws.

**Description: Spring-loaded vinyl** tilt latch; used on, single or double-hung, aluminum or vinyl windows; for use on sash panels designed to tilt in and down from the top.

### F-2599 (White)

### **Tilt Latch**

**Contents:** 1 left hand latch; 1 right hand latch 1 set of installation screws.

**Description: Spring-loaded vinyl** tilt latch; used on, single or double-hung, aluminum or vinyl windows; for use on sash panels designed to tilt in and down from the top.

F-2627 (White)

### **Tilt Latch**

**Contents:** 1 left hand latch; 1 right hand latch; 1 set of installation screws.

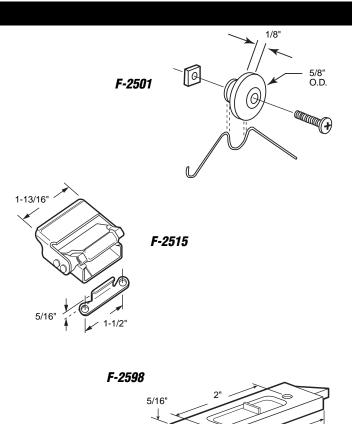
**Description: Spring-loaded vinyl** tilt latch; used on, single or double-hung, aluminum or vinyl windows; for use on sash panels designed to tilt in and down from the top.

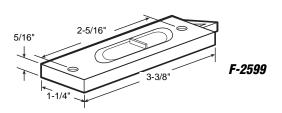


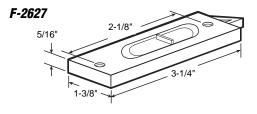
### Tilt Latch

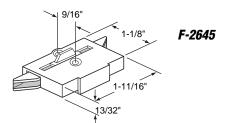
Contents: 1 latch with screws.

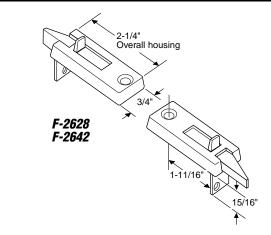
**Description: Spring loaded vinyl** tilt latch; may be used as left hand or right hand; used on, single or double hung, aluminum or vinyl windows; fits on *Acorn Windows*.

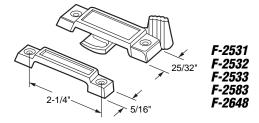


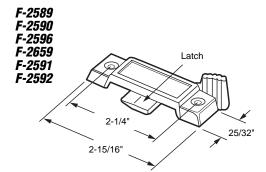


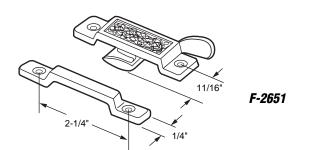












F-2628 (Black) F-2642 (White)

### Tilt Latch

Contents: 1 left hand; 1 right hand; 1 set of installation screws.

**Description:** Spring loaded **vinyl** tilt latch; used on, single or double hung, aluminum windows; unique wrap-around design attaches to top rail and stile; fits on tilt-out windows by **Better Bilt**.

You may wish to stock these related parts: G-3086, G-3121.

F-233 I	(Chrome finish)
F-2532	(Black finish)
F-2533	(White finish)
F-2583	(Black finish - keyed
F-2648	(Brass finish)

#### Sash Lock

Contents: 1 lock; 1 keeper; 1 set of installation screws.

**Description: Diecast construction**; fits aluminum, vinyl or wood double-hung windows; cam-action lock holds window securely closed; universal design.

You may wish to stock these related parts: F-2539, F-2630, F-2631.

- F-2589 (3/8" latch projection, black finish)
- **F-2590** (3/8" latch projection, white finish)
- F-2596 (3/8" latch projection, bronze finish)
- F-2659 (3/8" latch projection, gray finish)
- F-2591 (5/8" latch projection, black finish)
- F-2592 (5/8" latch projection, white finish)

#### Sash Lock

Contents: 1 lock; 2 installation screws.

**Description:** Diecast construction. This lock does not use a separate keeper, the latch engages the fixed rail to lock the window; used on vertical and horizontal sliding windows.

You may wish to stock these related parts: F-2630, F-2632.

F-2651 (White bronze)

#### Sash Lock

Contents: 1 lock; 1 keeper; 1 set of installation screws.

**Description: Cast white bronze**; heavy duty cam action lock holds window securely locked; **stainless steel** screws; designed for long term durability.

Ph: (800) 852-5949

FAX: (256) 851-9658

E-Mail Address: Archway@Hiwaay.Com

**F-2535** (Brass finish) **F-2568** (Antique brass finish) **F-2619** (White finish)

### Sash Lock

Contents: 2 locks; 2 keepers; 2 sets of installation screws.

**Description:** Cam-type sash lock found on most wood double-hung windows; **stamped steel** construction.

You may wish to stock these related parts: F-2537, F-2558, F-2560, F-2617, F-2630.

F-2574 (Brass finish) F-2653 (Antique brass finish) F-2620 (White finish)

### Sash Lock

Contents: 1 lock; 1 keeper; 1 set of installation screws.

**Description:** Cam-type sash lock; spring action cam; used on many double-hung windows; **zinc diecast** construction.

You may wish to stock these related parts: F-2558, F-2617, F-2630.

F-2600 (Polished brass)

### Sash Lock

Contents: 1 lock; 1 keeper; 1 set of installation screws.

**Description: Heavy duty solid brass**; cam-type latch action; used on single or double hung windows.

You may wish to stock these related parts: F-2558, F-2630.

**F-2552** (Bronze finish) **F-2584** (White finish)

### Sash Lock

Contents: 1 lock; 1 strike; 1 set of installation screws.

**Description: Heavy-duty diecast** construction; cam style lock used on many double-hung wood windows.

You may wish to stock these related parts: F-2617.

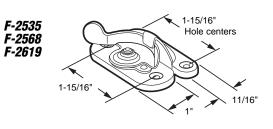
#### F-2593 (Black finish)

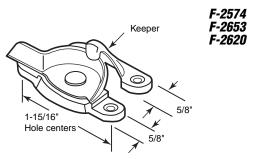
### Sash Lock

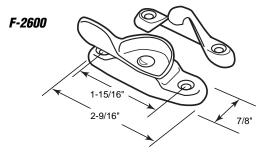
Contents: 1 lock; 1 set of installation screws.

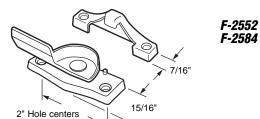
**Description:** Diecast sweep lock fits on *Croft* windows. This lock does not use a separate keeper, the latch engages the fixed rail to lock window.

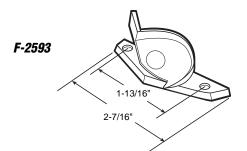
You may wish to stock these related parts: S-4000, S-4065.

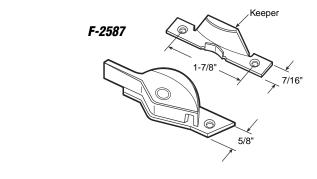


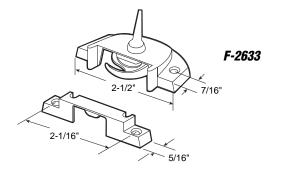


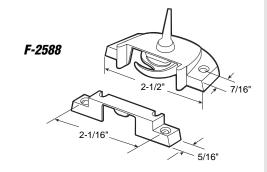


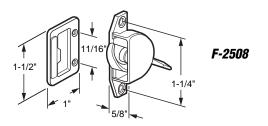


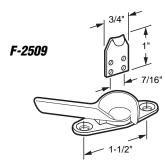












#### F-2587 (Brass finish)

#### Sash Lock

Contents: 1 lock; 1 keeper; 1 set of installation screws.

Description: Heavy-duty diecast lock with stamped steel keeper; cam-type lock; used on many double hung wood windows.

You may wish to stock these related parts: F-2558, F-2617.

F-2633 (Brass finish)

#### Sash Lock

**Contents:** 1 lock; 1 keeper; 1 set of installation screws.

**Description:** Diecast construction; cam-type action pulls meeting rails tightly together; **alignment lugs** prevent shifting of rails during locking.

You may wish to stock this related part: F-2558.

### F-2588 (White finish)

#### Sash Lock

Contents: 1 lock; 1 keeper; 1 set of installation screws.

**Description:** Diecast construction; baked enamel finish; cam-type action; used on aluminum and vinyl windows; alignment lugs prevent shifting of rails during locking.

You may wish to stock these related parts: F-2630.

#### F-2508 (Brite zinc)

#### Sash Lock

Contents: 1 lock, 1 keeper, 1 set of installation screws.

**Description: Cam-type sash lock**, heavy-duty **diecast housing**; concealed latch; smooth operating action; used by many window manufacturers.

F-2509 (Brite zinc)

#### Sash Lock

Contents: 2 locks; 2 keepers; 2 sets of installation screws.

**Description:** Cam-type sash lock, **diecast** housing, **steel** keeper; fits on **Daryl** windows and others.

You may wish to stock these related parts: G-3102.

Ph: (800) 852-5949

FAX: (256) 851-9658

<u>E-Mail Address: Archway@</u>Hiwaay.Com

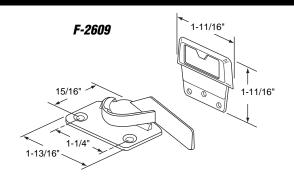
F-2609 (Brite zinc)

### Sash Lock

**Contents:** 1 lock; 1 keeper; 1 set of installation screws.

Description: Diecast construction; fits on Season All on sliding windows

You may wish to stock these related parts: S-4000, S-4065.



F-2644 (Brite zinc) Sash Lock

Contents: 2 locks; 2 sets of installation screws.

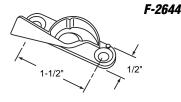
Contents: 2 locks; 2 sets of installation screws.

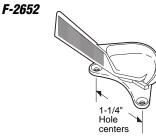
You may wish to stock these related parts: F-2631.


**Description: Diecast** construction; fits on single hung windows by *Keller*.

You may wish to stock these related parts: S-4000, S-4065.

Description: Heavy duty diecast construction; nickel plated;







F-2652 (Nickel plated)

Sash Lock

### F-2621 (Brass finish)

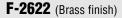
### Sash Lock with Security Pins

used on double hung wood windows.

**Contents:** 1 lock; 1 keeper; 2 pins; 1 removal key and 1 set of installation screws.

**Description:** Diecast lock and keeper; used on wood sash windows. Steel pins are installed thru front sash into rear sash to offer tamper-proof security; easily removed with special key.

You may wish to stock these related parts: F-2558, F-2537.

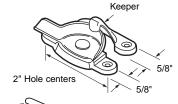


### Sash Lock with Security Pins

**Contents:** 1 lock; 1 keeper; 2 pins; 1 removal key and 1 set of installation screws.

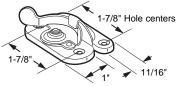
**Description:** Stamped steel lock and keeper; used on wood sash windows. Steel pins are installed thru front sash into rear sash to offer tamper-proof security; easily removed with special key.

You may wish to stock these related parts: F-2558, F-2537.



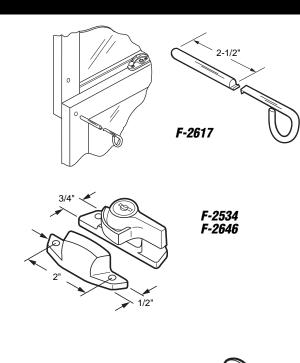


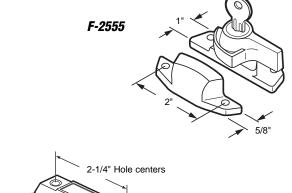






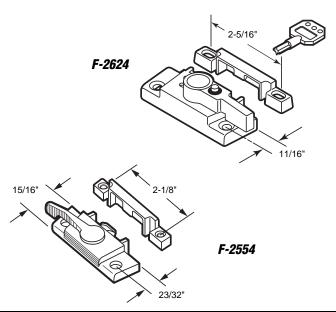






13/16

F-2595



#### F-2617 (Brass finish)

### **Security Pins**

Contents: 8 pins; 4 removal keys.

**Description:** Steel pins are installed thru front sash into rear sash to offer tamper-proof security; easily removed with special key. Use 2 pins per window.

F-2534 (Brass finish) F-2646 (White finish)

#### **Keyed Sash Lock**

Contents: 1 lock; 1 keeper; 2 keys; 1 set of installation screws.

**Description:** Diecast construction; unlock only with key; child-proof; used on aluminum, vinyl or wood double hung windows.

You may wish to stock these related parts: F-2558; F-2530.

F-2555 (Chrome finish)

Keyed Sash Lock

Contents: 1 lock; 1 keeper; 2 keys; 1 set of installation screws.

**Description:** Diecast construction; unlock only with key; child proof; used on single or double hung wood windows.

You may wish to stock these related parts: F-2539.

### F-2595 (Black finish)

#### Sash Lock

Contents: 1 lock; 2 installation screws.

**Description:** Diecast construction with deep offset latch; fits on *Krestmark* single-hung aluminum windows and others.

You may wish to stock these related parts: F-2631.

F-2624 (White finish)

#### **Keyed Lock Sash**

**Contents:** 1 lock; 1 keeper; 2 keys; 1 set of installation screws.

**Description:** Diecast construction; cam type latch action; with alignment lugs; unlocks only with key.

You may wish to stock these related parts: F-2631.

F-2554 (White finish)

#### Sash Lock

Contents: 1 lock; 1 keeper; 1 set of installation screws.

**Description: Diecast** with alignment lugs, cam-type action; used on vinyl framed windows.

You may wish to stock these related parts: F-2630.

Ph: (800) 852-5949

2-15/16"

FAX: (256) 851-9658 E-Mail Address: Archway@Hiwaay.Com

**F-2629** (White finish) **F-2632** (Brass finish)

### Sash Lock

Contents: 1 lock; 1 keeper; 1 set of installation screws.

**Description:** Diecast construction; cam-type action; used on vinyl windows.

You may wish to stock these related parts: F-2630, F-2558.

**F-2625** (Left hand) **F-2626** (Right hand)

#### Sash Lock (White finish)

Contents: 1 lock; 1 keeper; 1 set of installation screws.

**Description:** Diecast construction; fits on *Better Bilt* on Series 350 vinyl windows.

You may wish to stock these related parts: G-3086.

F-2654 (Black finish)

### Sash Lock

Contents: 1 latch; 1 keeper; 1 set of installation screws.

**Description:** Heavy duty diecast latch assembly and keeper; cam action lock holds window securely closed. Flush mount strike requires a  $1-1/2^{"} \times 3/8^{"} \times 1/4^{"}$  deep recess.

**F-2539** (Chrome finish) **F-2540** (Brass finish)

### Sash Lift

Contents: 2 lifts; 2 sets of installation screws

**Description: Stamped steel** construction; designed to aid in opening double-hung wood windows.

You may wish to stock these related parts: F-2537, F-2538.

F-2536 (Brass finish) F-2556 (Antique brass finish)

### Sash Lift

Contents: 2 sash lifts with installation screws.

**Description: Zinc diecast** construction; used on double-hung windows as a lift handle.

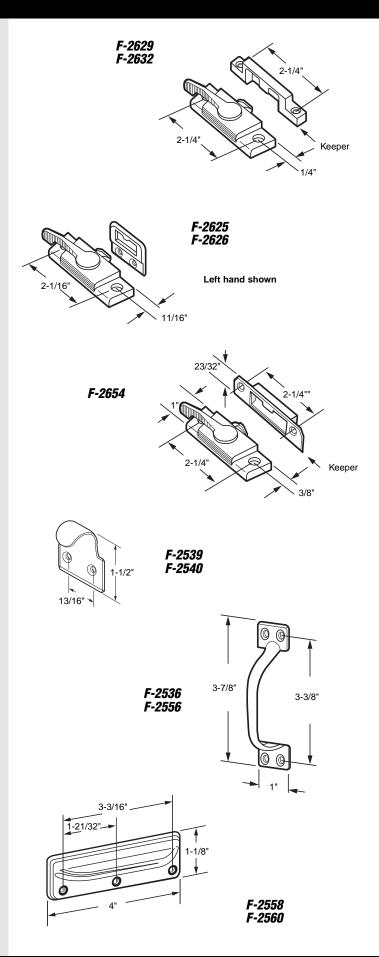
You may wish to stock these related parts: F-2537, F-2617.

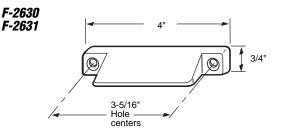
F-2558 (Brass finish) F-2560 (Antique brass finish)

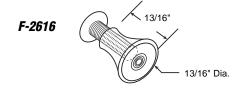
### **Deluxe Sash Lift**

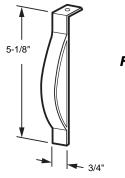
**Contents:** 2 sash lifts with installation screws.

**Description: Wrought steel** sash lift; decorator style; used on double-hung windows.











F-2630 (White finish) F-2631 (Black finish)

### **Deluxe Sash Lift**

Contents: 2 sash lifts with installation screws.

Description: Diecast sash lift; deluxe style; used on double hung windows.

You may wish to stock these related parts: F-2617.

### F-2616

### **Acrylic Knob**

Contents: 2 knobs; 2 nylon screws.

Description: Clear acrylic knobs; used on sliding pass-thru windows and sliding medicine cabinet panels.

### F-2537

### Sash Spring

Contents: 2 springs; 2 nails.

**Description: Spring steel** construction; allows repair of broken sash cords without removing sash; corner mounted; installs in seconds.

You may wish to stock these related parts: H-3577, H-3578, H-3579, H-3580, H-3630.

### F-2538

#### Sash Spring

Contents: 2 springs.

Description: Spring steel construction; chrome plated; side mounted; no nails required; removal of sash not required for installation.

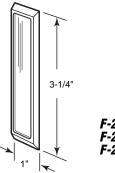
You may wish to stock these related parts: H-3577, H-3578, H-3579, 3580, H-3630.

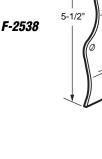
F-2549	(Clear)
<b>F-2550</b>	
F-2551	(Gold)

### **Pass-Thru Finger Pull**

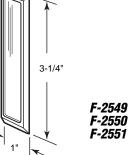
Contents: 2 pulls.

**Description:** Adhesive-backed **plastic handle**; easy installation; universal application.





1-1/4'



### F-2623 (Black)

### **Latch and Pull**

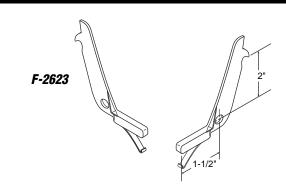
Contents: 1 left hand latch; 1 right hand latch; 2 binder posts.

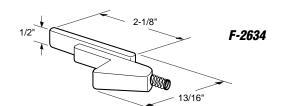
**Description: Plastic latches** with steel springs; fits on *Phillips Industries* on single hung sash windows.

You may wish to stock these related parts **G-3069**, **G-3070**, **G-3132**.

Description: Plastic latches are non-handed; fits on Tyco on

You may wish to stock these related parts G-3038, G-3071.





F-2608 (Black)

F-2634 (Black)

Latch and Pull

Contents: 2 latches with springs.

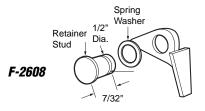
Series 75 single hung sash windows.

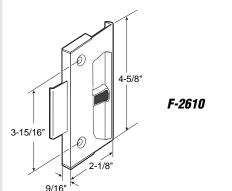
#### Latch

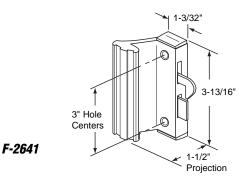
Contents: 1 latch; 1 retainer stud; 1 spring washer.

**Description: Adjustable plastic** latch; can be raised or lowered on aluminum stile; fits on *Rolleze* on **Series 710** sliding windows.

You may wish to stock these related parts G-3065, G-3105.







F-2610 (Black finish) Pull and Latch

Contents: 1 pull assembly with installation screws.

**Description: Powder coated aluminum pull; vinyl** base and latch activator. Clamp style latch device is used on many **commercial** windows.

F-2641 (Black finish)

#### **Pull and Latch**

Contents: 1 pull assembly; 1 set of installation screws.

**Description: Extruded aluminum** latch with **vinyl base**; surface mounted hook style latch with anti-lift bar for additional security; used by several **commercial** window manufacturers.